Mechanistic Interpretation of Indirect-Response Models for Drugs with Target-Mediated Disposition Leonid Gibiansky, Ekaterina Gibiansky QuantPharm LLC, North Potomac MD, USA; ACoP 2009

OBJECTIVES

- To derive indirect response models (IRM) from the target-mediated drug disposition (TMDD) equations [1-4]
- To demonstrate (on the example of the simulated PK-PD data) that IRM can be used to estimate TMDD parameters and unobservable unbound target concentrations.

METHODS

• TMDD equations and its quasi-steady-state (QSS) approximation were used to derive the IRM equations for total target concentrations.

Then, the drug-target complex concentration RC and the unobservable unbound target concentrations R can be computed as

$$RC = \frac{R_{tot}C^{\gamma}}{K_{SS}^{\gamma} + C^{\gamma}}, \qquad R = \frac{R_{tot}K_{SS}^{\gamma}}{K_{SS}^{\gamma} + C^{\gamma}}$$

Simulated PK-PD Study

- PK and PD data were simulated using the TMDD model;
- The QSS approximation was able to recover the true model parameters and estimate the drug, target, and complex concentrations correctly;
- The ability of IRM to estimate the TMDD parameters and predict unobservable unbound target concentrations were investigated using population PK-PD simulations in NONMEM.
- ✓ The simulated dataset included rich data from two studies. Study 1 included 4 cohorts of six subjects administered single 100 nmol IV, 300 nmol SC, 1000 nmol IV, or 3000 nmol SC doses. Study 2 included two 100-subject arms administered multiple 1000 or 3000 nmol SC doses at 4 week intervals.
- PK parameters of the simulation model were typical of monoclonal antibodies.
- ✓ TMDD binding and target turnover parameters were similar to those estimated for omalizumab [5,6] with the elimination rate of the drug-target complex (k_{int}) 5 times lower than the elimination rate of the unbound target (k_{deg}).
- The unbound drug and total target concentrations were simulated from the TMDD model.
- ✓ The QSS approximation and IRM were used for estimation.

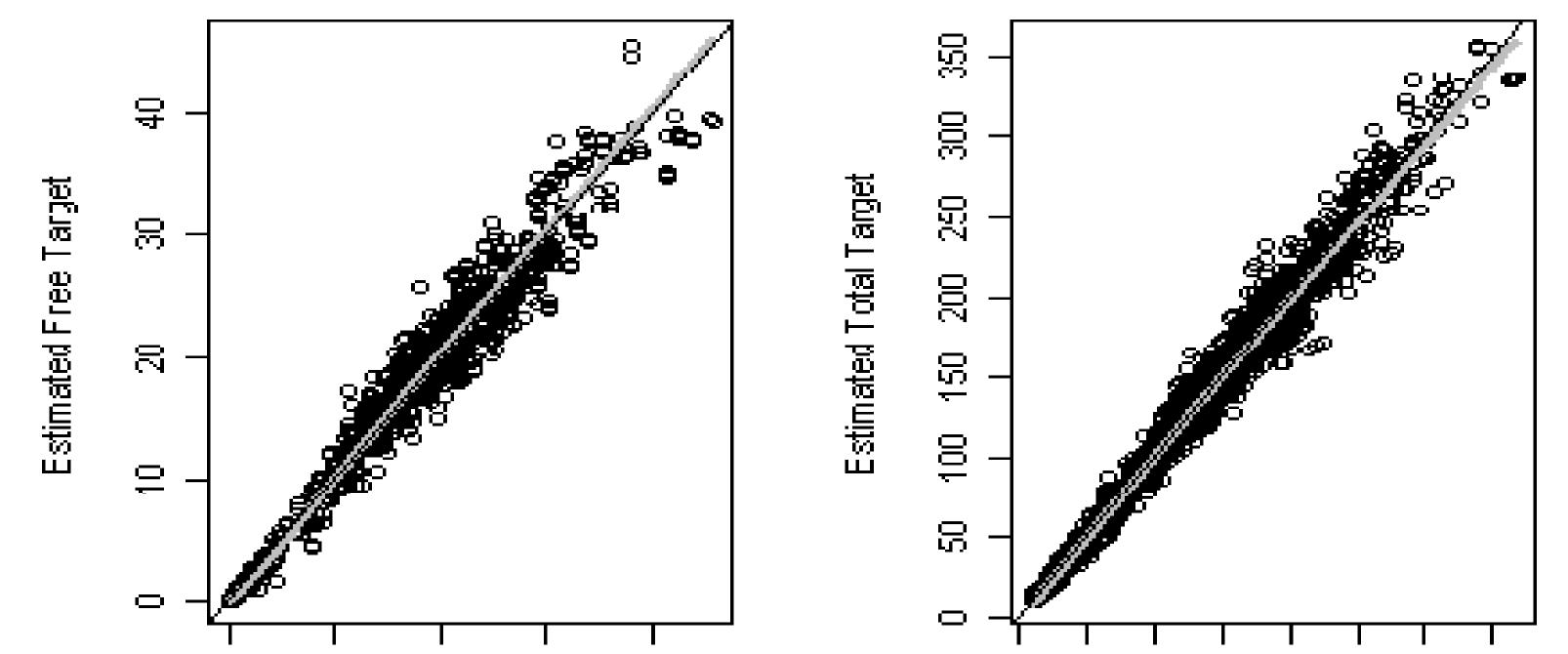
RESULTS

Comparison with Indirect Response Models

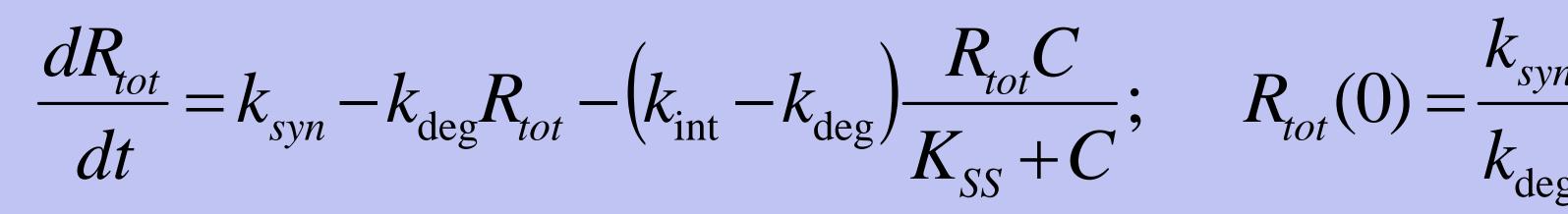
Direct correspondence between the parameters of the TMDD (QSS) equation for

- An empirical PK model with Michaelis-Menten elimination was able to describe individual concentration-time profiles, but parameter estimates and population predictions were strongly biased and dose-dependent;
- The indirect-response PK-PD model (that used the individual predictions of drug concentrations) precisely estimated the relevant TMDD model parameters and provided unbiased population and individual predictions of the total and free target concentrations (Figure 1).

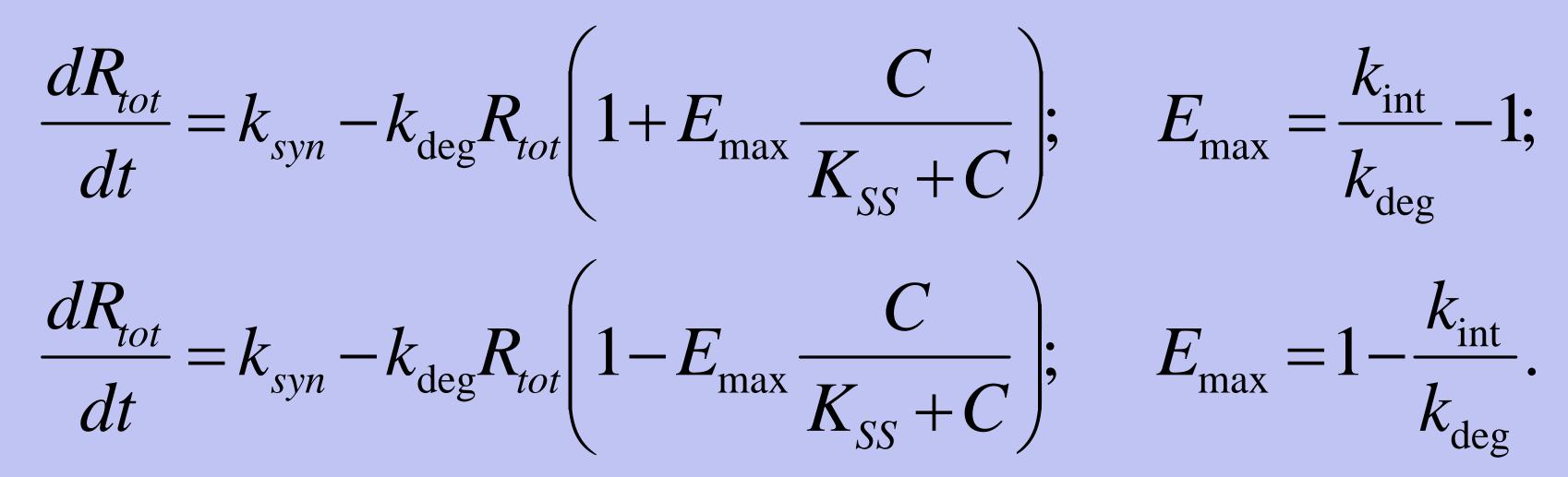
Figure 1: Free and Total Target Concentrations Predicted using Indirect Response Model versus True Values (Simulated from the TMDD Model)



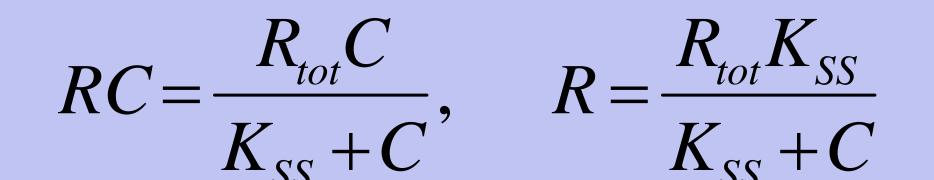
the total target concentration

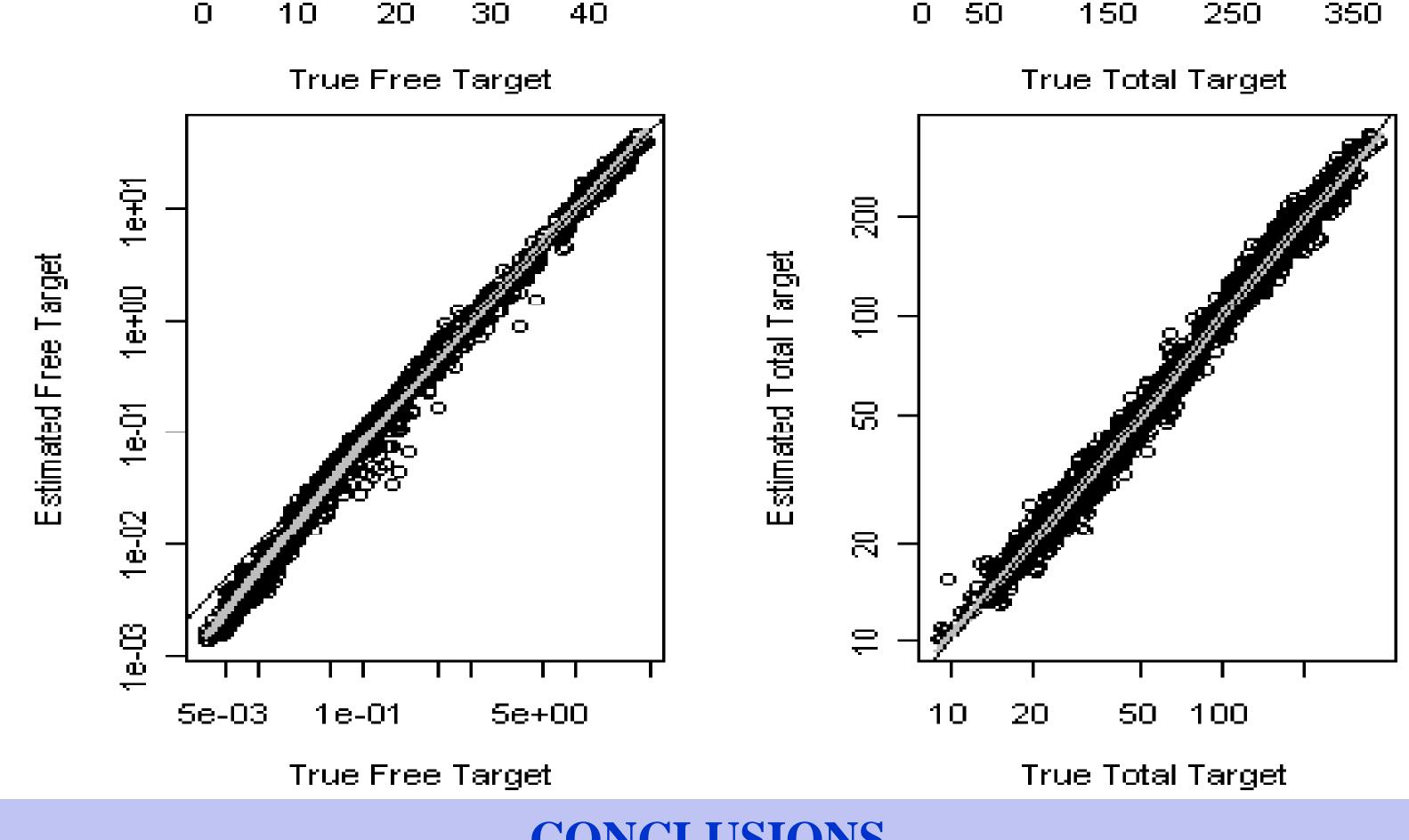


and IRM was established:



This correspondence allows estimating TMDD parameters (production rate k_{syn} of the unbound target, degradation rate k_{deg} of the unbound target, quasi-steady state constant K_{SS} , and degradation rate of the drug-target complex k_{int}). Then, the drug-target complex concentration RC and the unobservable unbound target concentration R can be computed as

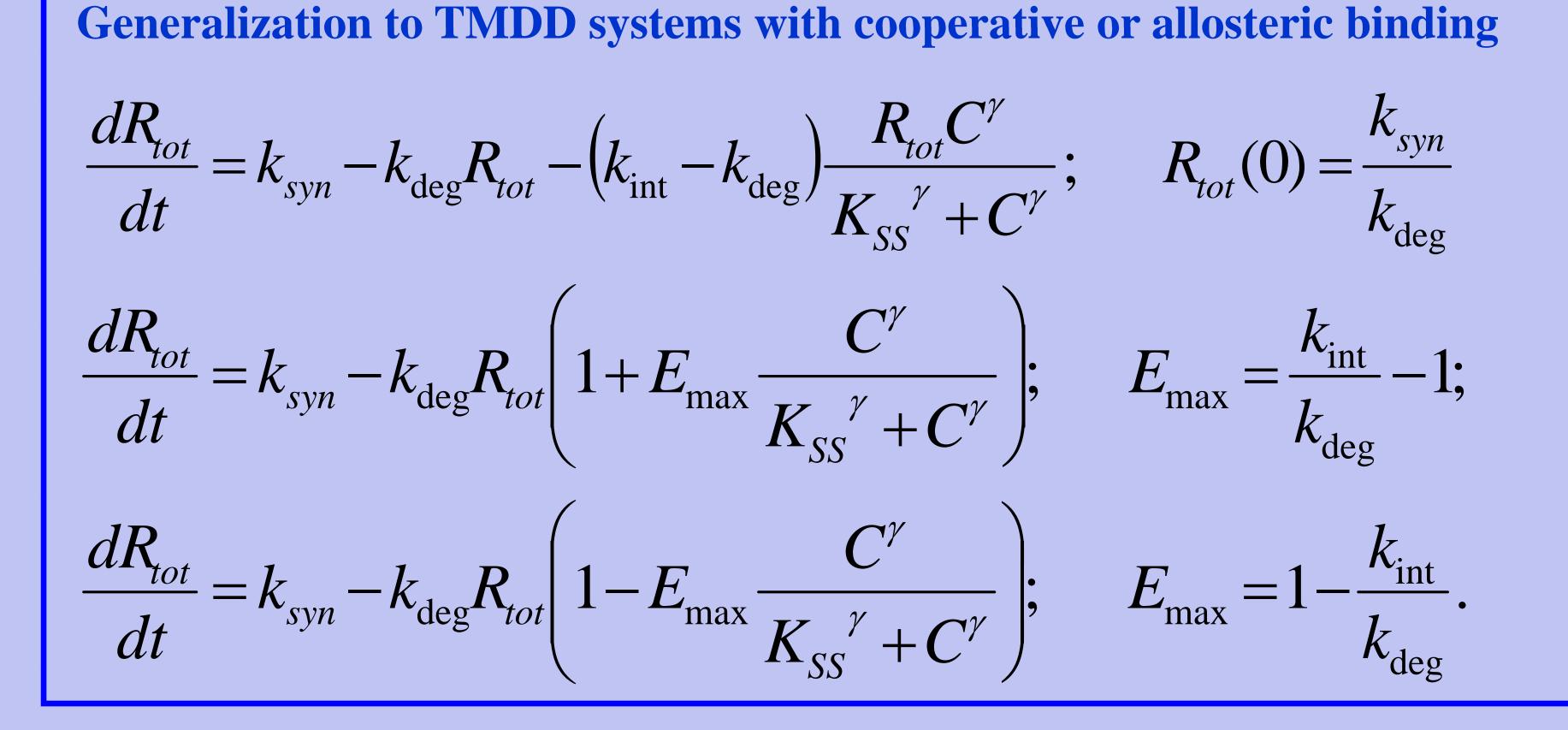




CONCLUSIONS

- The equation for the total target concentration of the QSS approximation coincides with the indirect-response models with inhibition (when $k_{int} < k_{deg}$) or stimulation (when $k_{int} > kd_{eg}$) of elimination.
- For drugs with TMDD, Indirect Response Models are in fact mechanistic models that can be used to estimate the TMDD model parameters and the

In the simulation study, IRM (that utilized individual predictions of the free drug concentrations provided by the empirical PK model) precisely estimated the TMDD population parameters with less than 7% bias and less than 5% relative standard error, and provided unbiased and precise population and individual predictions of the total and unbound target concentrations.



unobservable unbound target concentrations that are important for pharmacodynamic modeling.

REFERENCES

[1] Mager DE, Jusko WJ. General pharmacokinetic model for drugs exhibiting target-mediated drug disposition. JPP (2001) 28: 507-532.
[2] Mager DE, Krzyzanski W. Quasi-equilibrium pharmacokinetic model for drugs exhibiting target-mediated drug disposition. Pharm. Res, (2005) 22 (10): 1589-1596.

[3] Gibiansky L, Gibiansky E, Kakkar T, Ma P: Approximations of the TMDD model and identifiability of model parameters. JPP (2008) 35(5): 573-91.
[4] Gibiansky L, Gibiansky E: TMDD Model: Approximations, Identifiability of Model Parameters, and Applications to the Population PK-PD Modeling of Biologics. Expert Opinion Drug Metab Tox., 5(7) 2009.
[5] Meno-Tetang GML, Lowe PJ: On the prediction of the human response: a recycled mechanistic pharmacokinetic/pharmacodynamic approach. Basic Clin Pharmacol Toxicol. (2005) 96(3): 182-192.
[6] Hayashi N, Tsukamoto Y, Sallas WM, Lowe PJ, A mechanism-based binding model for the population pharmacokinetics and pharmacodynamics of omalizumab, Br J Clin Pharmacol, (2007) 63(5): 548-561.